EDF participation to ROMEO European project Diagnosis and Prognosis Physical and Statistical models

Bousseau Pierre, EDF R&D 18/06/2019

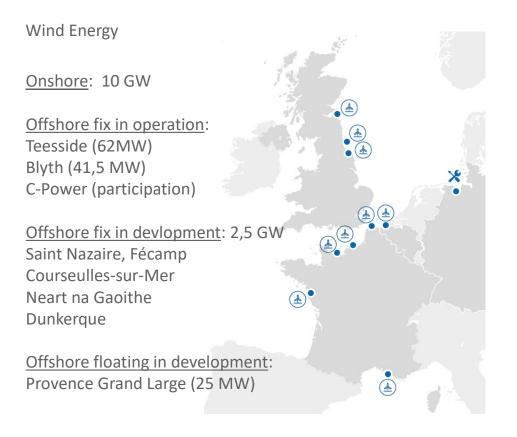


This project has received funding from the European Union's Horizon 2020 research and innovation programme under grant agreement No 745625.



EDF Group

ROMEO European Project



<u>Main objective</u>: High LCoE reduction with development and use of reliable O&M decision tools and strategies

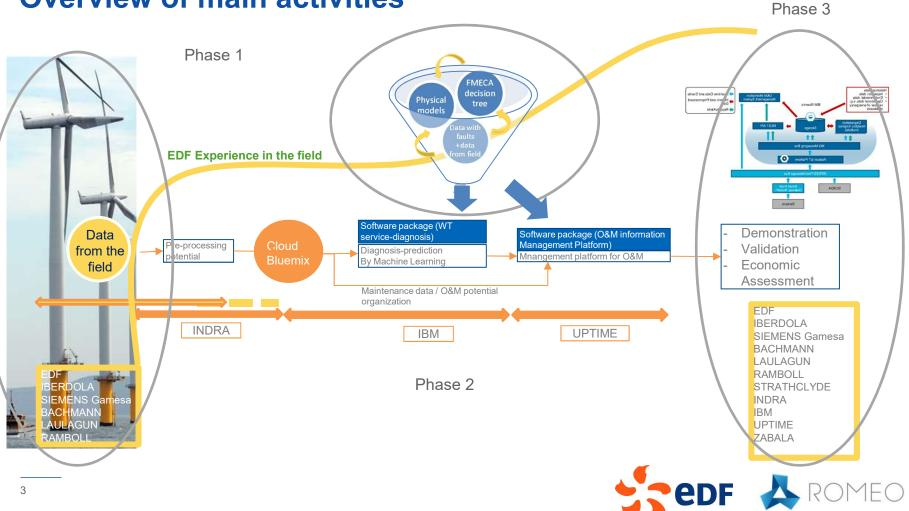
Main participation from EDF focused on:

- Teesside wind farm pilot site
- Participation to development of physical and statistical diagnosis & prognosis models



2

Overview of main activities



Teesside wind farm and operational data

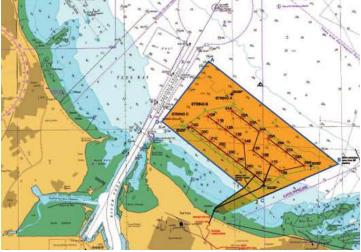


Teesside wind farm

Localisation: Teesside - Redcar Date of installation: 2013 Power: 62 MW WTs: 27 x 2,3 MW Siemens, D 90m Distance to shore : 1,5 km Water depth: 8 to 15 m LAT Hub height: 83 m










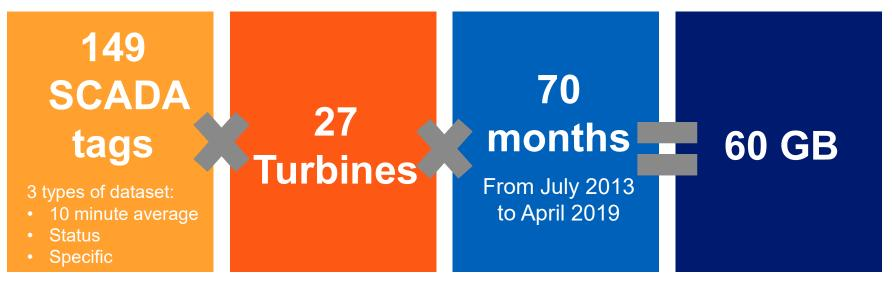
Teesside data collection





Teesside dataset downloading

SCADA Dataset



CMS Mechanical Drive Train Dataset

being received with an automatized process



7

Training datasets for Machine Learning – Statistical Models

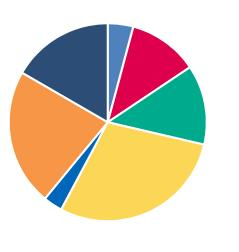


Aim: define and provide normal and abnormal datasets for training

Methodology used:

- Identification of events from Work Orders & Spare parts use
- First estimation of abnormality periods based on P-F intervals
- Refinement of the periods through expert views
- Classification: suspected, known abnormality, suspected, known normality

Overview of results: 193 events selected



- Blades
- Pitch
- GearBox
- Yaw
- Generator
- Converter
- Transformer

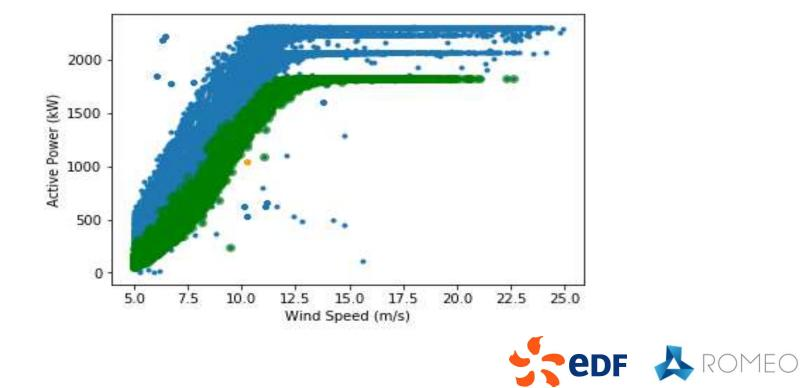


Labelling of events & periods:

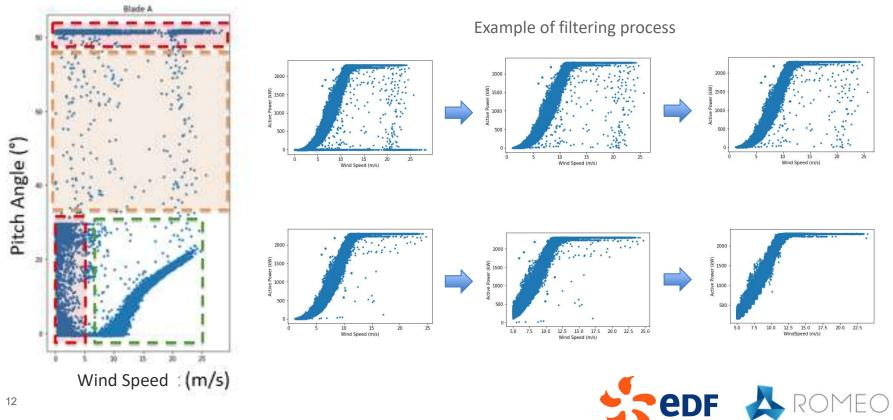
System description	Site Name	Site name
	Turbine Name	Turbine name
	Turbine Number	Turbine number
	Component	Component name
Maintenance action	Order Number	Work order number
	Order	
	Description	Description of the maintenance work
	Order Type	Corrective
	Type of work	Replacement or Repair
	Start Date	Start date of the maintenance work
	Sensor	Maintenance action relative to the sensor: Y, N, or Unknown
AbN periods from P-F intervals	Est. Start Date	Estimated start date for the suspected or known abnormality - P-F
	Est. End Date	Estimated End date for the suspected or known abnormality
AbN periods from expert view	Est. Start Date	Esti. start date for the suspected or known abnormality - expert view
	Est. End Date	Esti. end date for the suspected or known abnormality - expert view
	Confidence	Medium or high, level of confidence on the failure and the possibility to detect
	Level	it with data - expert view
	Degree of	
	Abnormality	Known / Suspected abnormality / Suspected / known normality - expert view



<u>Refinement of the periods with expert view</u>: Identification of periods with curtailments by WT (during first year of operation)



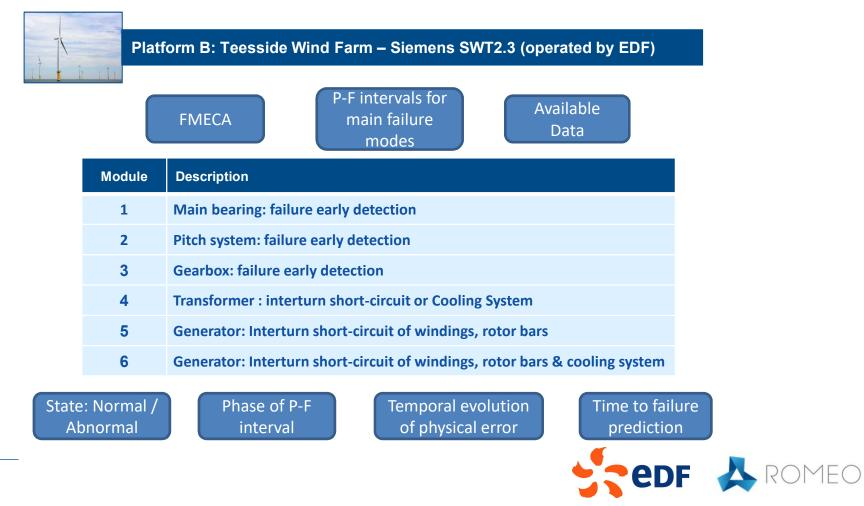
<u>Filtering can be needed – component – Failure mode dependent – expert view</u>: pitch system



Physical Diagnosis & Prognosis Models - Teesside



Physical Diagnosis & Prognosis Models - Teesside



Physical Diagnosis & Prognosis Models – Teesside Electrical drive train

Generator :

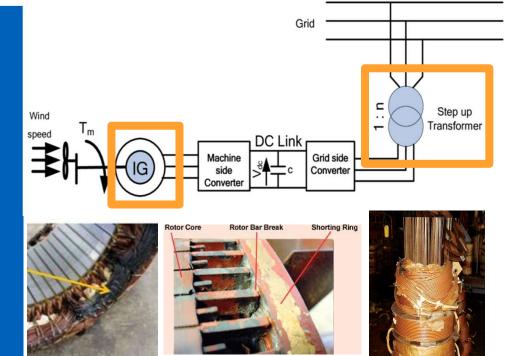
ABB 2.3 MW squirrel cage induction generator

- Stator winding faults
- Rotor broken bars
- Cooling faults

Transformer:

CG Power Systems 2.6 MVA oil cooled transformer (690 V / 33 kV)

- Winding faults
- Cooling faults





Physical Diagnosis & Prognosis Models – Teesside Electrical drive train - Generator

Thermo Electrical diagnosis: Operational data:

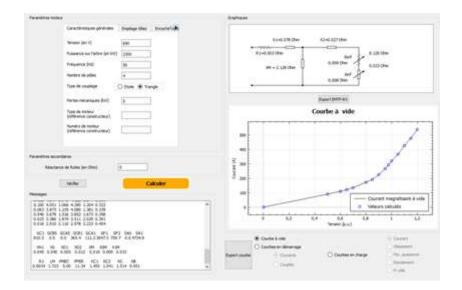
10min SCADA data, and high sampling generator currents, voltages (10kHz) and speed (2 Hz)

Generator parameters:

Generator parameters are calculated using analytical tools with generator datasheets and main dimensions of the magnetic circuit.

Setting up & use:

- Algorithm setting up and pre validation using generator models with stator and rotor faults
- Operational high sampling data not available today at Teesside → use of a downgraded version





Physical Diagnosis & Prognosis Models – Teesside Electrical drive train - Generator

Generator detailed model:

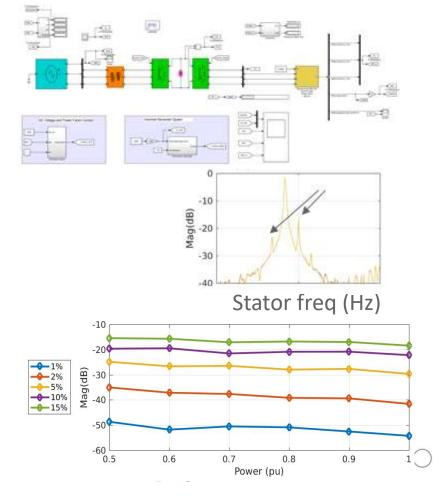
Model validation using constructor and SCADA measurements

• Simulations with stator inter-turn short-circuit faults and rotor broken bars

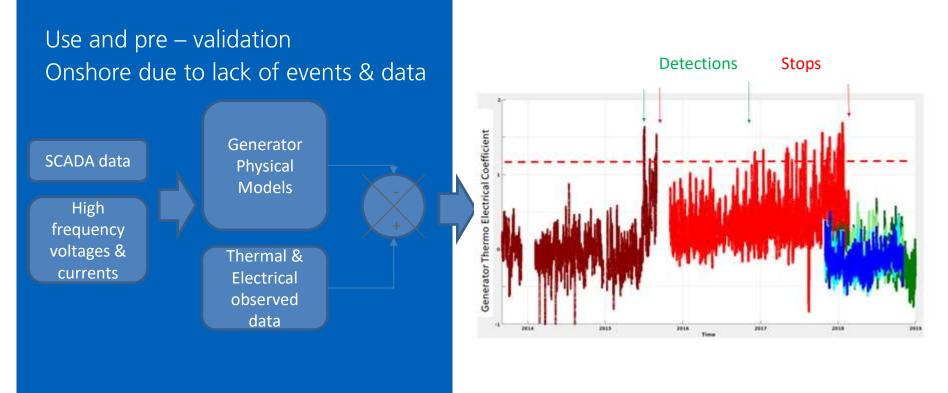
Thermo Electrical diagnosis results:

Fault detection using generator temperature, current frequency spectrum

- Winding faults (1-15% inter-turn short circuit in one coil) at different generator power
- 1-2 rotor broken bars at different generator power



Physical Diagnosis & Prognosis Models – Teesside Electrical drive train - Generator

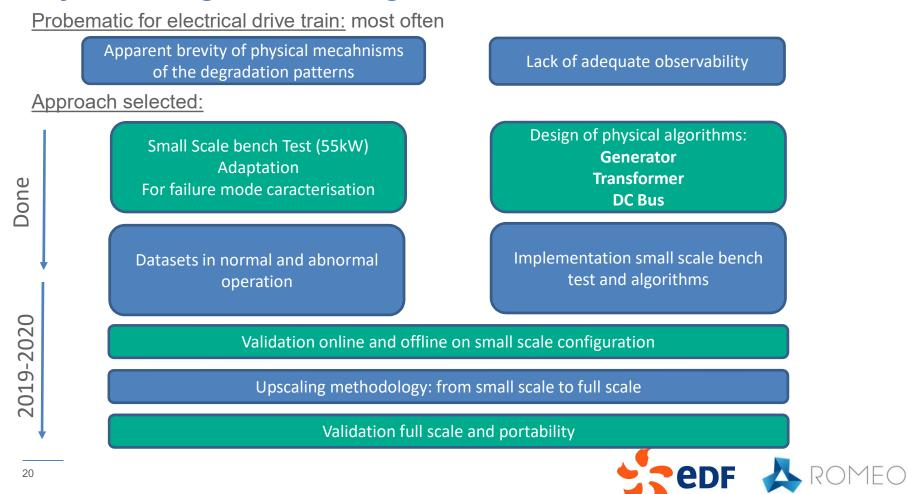




Physical Diagnosis & Prognosis Models – New Turbines

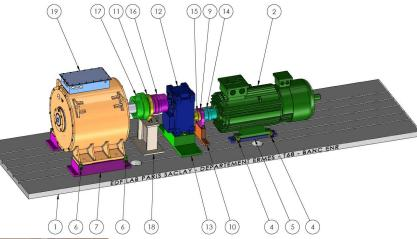



Physical Diagnosis & Prognosis Models – New turbines



Physical Diagnosis & Prognosis Models – New designs


No Article	Name	Quantity
1	Plaque ENR Bench	1
2	DBF	1
4	Fitting plates DBF	4
5	Chair DBF	2
6	Fitting plates PMSG	4
7	Chair PMSG	2
9	HBM T40B 1kN	1
10	Chair HBM T40B 1kN	1
11	HBM T40B 10kN	1
12	Gearbox BONFIGLIOLI HDP 70	1
13	Chair BONFIGLIOLI	1
14	Coupling HBM T40B 1kN DBF	1
15	Coupling HBM T40B 1kN GB	1
16	Coupling HBM T40B 10kN GB	1
17	Coupling HBM T40B 10kN PMSG	1
18	Chair HBM T40B (10kN)	1
19	PMSG	1













Physical Diagnosis & Prognosis Models – New designs

Within ROMEO: focus on the PMSG configuration

Type of faults or events generated:

- PMSG: interturn short-circuit, P-P, P-N internal faults
- DBF: stator & rotor interturn short-circuit, P-P, P-N internal faults
- Transformer: for now, fault simulation through external unbalance
- DC bus capacitor degradation
- Power electronic faults: independent control of IGBT
- Simulated grid faults: lightning shock, voltage drops, frequency variations
- Etc.



Summary & futur plans, EDF participation to ROMEO

- Physical algorithms for diagnosis & prognosis on new turbines:
 - Design of algorithms & adapted small scale bench test
 - End of implementation for functional use during 2019
- First framework set for use and validation of ROMEO tools on Teesside
- Teesside Physical algorithms:
 - First set of algorithms developed with initial tests on IBM cloud (5/6)
 - *Regular use, evaluation & possible improvements within the 3 following years*
- Statistical approach with machine learning
 - Identification of datasets for training material
 - Use of the ML approach by IBM, possible improvements of the training datasets
- Teesside pilot test for ROMEO tools & strategies



23

Thank for your attention Questions ?

On behalf of the team Pierre Bousseau Pierre.Bousseau@edf.fr

This project has received funding from the European Union's Horizon 2020 research and innovation programme under grant agreement No 745625.

